

# **Ontario Provincial Police South Bruce Detachment**

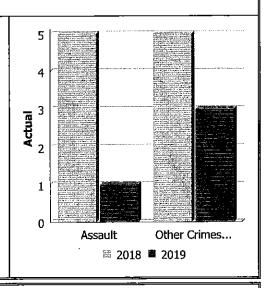
**Inspector Krista Miller** 

**Detachment Commander's Report Brockton Police Services Board** 

March 2019

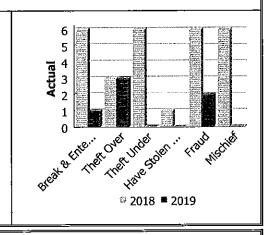
#### Police Services Board Report for Brockton Records Management System March - 2019

Violent Crime								
Actual	March			Year to Date - March				
	2018	2019	% Change	2018	2019	% Change		
Murder	0	0	-	0	1			
Other Offences Causing Death	0	0		0	0	1		
Attempted Murder	0	0	=	0	0	1		
Sexual Assault	0	0		2	3	50.0%		
Assault	5	1	-80.0%	13	10	-23.1%		
Abduction	0	0		0	0	-		
Robbery	0	0		0	0	1		
Other Crimes Against a Person	5	3	-40.0%	13	7	-46.2%		
Total	10	4	-60.0%	28	21	-25.0%		




#### **Property Crime**

Actual	March			Year to Date - March			
	2018	2019	% Change	2018	2019	% Change	
Arson	0	0		1	0	-100.0%	
Break & Enter	6	1	-83.3%	13	6	-53.8%	
Theft Over	3	3	0.0%	6	11	83.3%	
Theft Under	6	0	-100.0%	19	12	-36.8%	
Have Stolen Goods	1	0	-100.0%	1	0	-100.0%	
Fraud	6	2	-66.7%	14	10	-28.6%	
Mischief	. 6	0	-100.0%	17	4	-76.5%	
Total	28	6	-78.6%	71	43	-39.4%	



#### **Drug Crime**

Actual	March .			Year to Date - March			
	2018	2019	% Change	2018	2019	% Change	
Possession	0	0		1	3	200.0%	
Trafficking	0	0		1	0	-100.0%	
Importation and Production	0	0		0	0		
Total	0	0		2	3	50.0%	



#### **Clearance Rate**

**Detachment:** 6I - SOUTH BRUCE **Location code(s):** 6I20 - WALKERTON

Area code(s): 6011 - Brant, 6018 - Greenock, 6037 - Walkerton

Data source date:

Report Generated by:

2019/04/06

Miller, Krista

Report Generated on: Apr 11, 2019 12:32:28 PM PP-CSC-Operational Planning-4300

#### Police Services Board Report for Brockton Records Management System March - 2019

Clearance Rate		March Year to Date - March		Year to Date - March		100%	- ammericani			
	2018	2019	Difference	2018	2019	Difference	80%	SCHOOL SEC. Sec. No. 3	NAME OF THE PROPERTY OF THE PR	
Violent Crime	100.0%	50.0%	-50.0%	92.9%	81.0%	-11.9%	60% 40%	The second secon		Section 1 to 1
Property Crime	32.1%	0.0%	-32.1%	28.2%	7.0%	-21.2%	20%	graphy and ships of the control of t	Control of the contro	Production and produc
Drug Crime				100.0%	100.0%	0.0%	0%	Violent Crim	Property Cri	Total (Viole
Total (Violent, Property & Drug)	54.8%	33.3%	-21.4%	50.0%	37.1%	-12.9%			2018 * 201	•

Data contained within this report is dynamic in nature and numbers will change over time as the Ontario Provincial Police continue to investigate and solve crime.

#### **Data Utilized**

- Major Crimes
- Niche RMS All Offence Level Business Intelligence Cube

**Detachment:** 6I - SOUTH BRUCE **Location code(s):** 6I20 - WALKERTON

Area code(s): 6011 - Brant, 6018 - Greenock, 6037 - Walkerton

Data source date:

2019/04/06

Report Generated by:

Miller, Krista

# Police Services Board Report for Brockton 2019/Apr

Public Complaints						
Policy	0					
Service	0					
Conduct	0					

# **Date information collected from Professional Standards Bureau Commander Reports: Data Source**

Ontario Provincial Police, Professional Standards Bureau Commander Reports

- Includes all public policy, service and conduct complaints submitted to the Office of the Independent Police Review Director (OIPRD)

Secondary Employment		· · · · · · · · · · · · · · · · · · ·		

**Detachment:** 6I - SOUTH BRUCE **Location code(s):** 6I20 - WALKERTON

Area code(s): 6011 - Brant (old association), 6018 - Greenock (old association), 6037 - Walkerton (old association)

Report Generated by: Miller, Krista Report Generated on: Apr 11, 2019 12:40:20 PM PP-CSC-Operational Planning-4300

## **Brockton Police Service Board Report**

## **Collision Reporting System**

Incidents	March	2019	Year to Date – Mar 31st, 2019					
	2018	2019	% Change	2018	2019	% Change		
Fatal	1	0	-100%	1	0	-100%		
Personal Injury	1	1	0%	8	7	-12%		
Property Damage	25	21	-16%	98	70	-28%		
Total	27	22	-18%	107	77	-28%		

## **DETACHMENT UPDATES**

- The one Assault investigation is ongoing attempting to identify a suspect.
- The one Break and Enter complaint was unfounded being a miscommunication between the home owner and some friends staying at the residence.
- Property Crimes are down overall.
- We are continuing with our Pocket Your Keys campaign encouraging the community to help prevent property crimes. We are also engaging our Auxiliary Unit to complete some Lock or Lose It campaigns as well as Safe Guard Assessments for victims of property crime.
- Although the Frauds were down this month, both of the calls for service were as a result
  of funds lost. One appears to be the victim of a Romance scam while another another
  investigation which is still ongoing is an investment scam.
- March is Fraud Prevention Month. Our Community Safety Officer posted media releases throughout the month targeting a different fraud/scam in each release. She also provided half a dozen Fraud prevention presentations to community groups in the month of March.
- We are down in both Property and Personal Injury Motor Vehicle collisions.
   25% was due to inclement weather. One person received a Three Day Licence
   Suspension due to being a Novice Driver with alcohol in their system.
- South Bruce OPP officers participated in the Distracted Driving Campaign in March.

 Our two School Resource officers have been working diligently to identify children from the South Bruce detachment area who would benefit by going to the OPP/Tim Horton's Youth Camp. At the time of writing they have been successful at submitting almost thirty applications!!